



### **Revelation of Expectations in Latin America**

Issue XCV – April 2019

http://www.iadb.org/revela

Research Department Marina Conesa and Andrew Powell Inter-American Development Bank (IDB)

**REVELA** is a free Web-based monthly service on inflation and growth expectations in Latin America. REVELA's Web site offers an up-to-date report and a database with historical information. This service compiles data from the expectations surveys conducted and reported by eight Central Banks in Latin American with inflation-targeting regimes. REVELA does not represent official projections by the IDB or any other official institution.

# A. Highlights

April surveys of expectations conducted by Central Banks in the region indicate that the simple average of growth expectations in 2019 decreased by 0.2% from 2.8% to 2.6% and the simple average of inflation expectations remained constant at 4.0% with respect to March's surveys.

At the individual

Country	Growth expectation (percentage expected for 2019)		Inflation expectation (percentage expected for 2019)	
	as of Apr 2019	Mar - Apr change	as of Apr 2019	Mar - Apr change
Brazil	1.7	<b>-0.4</b>	4.0	<b>0.1</b>
Chile	3.3	<b>-0.1</b>	2.7	→ 0.0
Colombia	3.2	<b>0.2</b>	3.3	<b>0.1</b>
Guatemala	3.0	<b>-0.1</b>	4.4	→ 0.0
Mexico	1.5	<b>-0.1</b>	3.7	→ 0.0
Paraguay	3.7	<b>-0.2</b>	4.0	→ 0.0
Peru	3.8	→ 0.0	2.4	→ 0.0
Uruguay	0.9	<b>-0.4</b>	7.5	→ 0.0
Eight country average	2.6	<b>-0.2</b>	4.0	→ 0.0

country level, growth <u>expectations for 2019 in April compared to the previous</u> month decreased in Brazil, Chile, Guatemala, Mexico,

Paraguay and Uruguay, increased in Colombia and remained constant in Peru.

Inflation expectations for 2019 increased in Brazil and Colombia, and remained stable in Chile, Guatemala, Mexico, Paraguay, Peru and Uruguay.

In April, growth expectations for 2019 ranged from 0.9% in Uruguay to 3.8% in Peru, while inflation expectations for 2019 ranged from 2.4% in Peru to 7.5% in Uruguay.

## **B. Growth**

According to surveys in April, the simple average of growth expectations decreased by 0.2% from 2.8% to 2.6% and the GDP-weighted average of growth expectations decreased also by 0.2% from 2.2% to 2.0% for 2019. Compared to expectations six months before, expected growth decreased both under the GDP-weighted average and under the simple average calculations by 0.6% and 0.4%, respectively.

Growth expectations for 2019 decreased by 0.8% in brazil, by 0.7% in Mexico, by 0.6% in Paraguay and Uruguay, by 0.4% in Chile, by 0.1% in Guatemala and Peru, but increased by 0.1% in Colombia.

Compared to surveys six months ago, growth expectations for 2019 decreased in all the countries except Colombia, where it grew by 0.2%, and Peru, where it remained constant. With these results, growth expectations for the region for 2019 ranged from 0.9% in Uruguay to 3.8% in Peru in April.

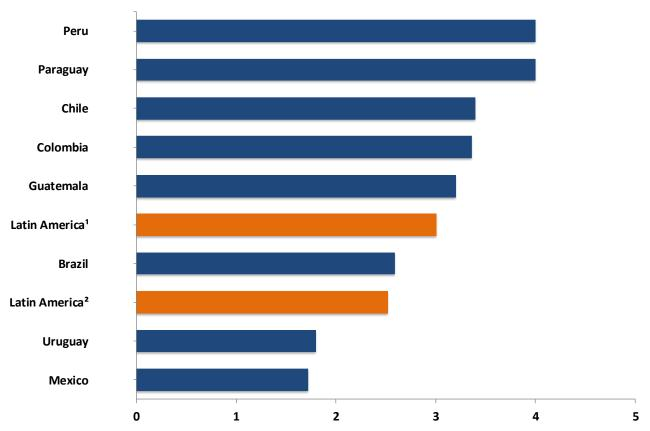
#### Figure 1. Market Expectations of Growth

Peru, 3.8 Paraguay, 3.7 Chile. 3.3 Colombia, 3.2 3 Guatemala, 3.0 Latin America<sup>1</sup>, 2.6 2 Latin America<sup>2</sup>, 2.0 Brazil, 1.7 1 Mexico, 1.5 May-18 Jun-18 Jul-18 Aug-18 Sep-18 Oct-18 Nov-18 Dec-18 Jan-19 Feb-19 Uruguay, 0.9 Mar-19 Apr-19

(Percentage, yoy 2019)

Source: REVELA, IDB 2019. Data available for download here. <sup>1</sup> Refers to the simple average of the eight inflation targeting countries. <sup>2</sup> Refers to the GDP weighted average of the eight inflation targeting countries. Growth expectations for 2020 decreased in April compared to March for the simple average calculation by 0.2% and for the GDP-weighted average calculation by 0.1%.

Expected growth for 2020 increased for Colombia, decreased for Brazil and Mexico and remained constant for the rest of the countries. According to April surveys, growth expectations for 2020 ranged from 1.7% in Mexico to 4.0% in Paraguay and Peru.



## Figure 2. Growth Market Expectations

(Percentage, yoy 2020)

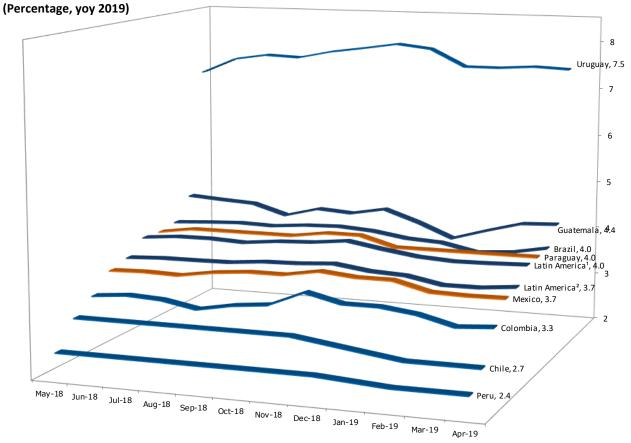
Source: REVELA, IDB 2019. Data available for download here. <sup>1</sup> Refers to the simple average of the eight inflation targeting countries. <sup>2</sup> Refers to the GDP weighted average of the eight inflation targeting countries.

# **C.** Inflation

According to surveys in April, the simple average of inflation expectations for 2019 remained constant at 4.0% while the GDP-weighted average increased by 0.1% from 3.6% to 3.7% with respect to March.

At the individual country level, compared to the previous month inflation expectations for 2019 increased by 0.1% in Mexico and Brazil and remained constant for the other countries.

During the previous six months, cumulative decreases were surveyed in all the countries except Guatemala. According to April surveys, inflation expectations in the region for 2019 ranged from 2.4% in Peru to 7.5% in Uruguay.



**Figure 3. Inflation Market Expectations** 

Source: REVELA, IDB 2019. Data available for download <u>here</u>. <sup>1</sup> Refers to the simple average of the eight inflation targeting countries. <sup>2</sup> Refers to the GDP weighted average of the eight inflation targeting countries. Inflation expectations for 2020 remained constant in April compared to March for the simple average calculation at 4.0% and for the GDP-weighted average calculation at 3.7%.

Expected inflation for 2020 decreased in Mexico and Brazil, increased in Guatemala and Uruguay and remained constant in the rest of the countries with respect to the previous month. According to April surveys, inflation expectations for 2020 ranged from 2.5% in Peru to 7.4% in Uruguay.

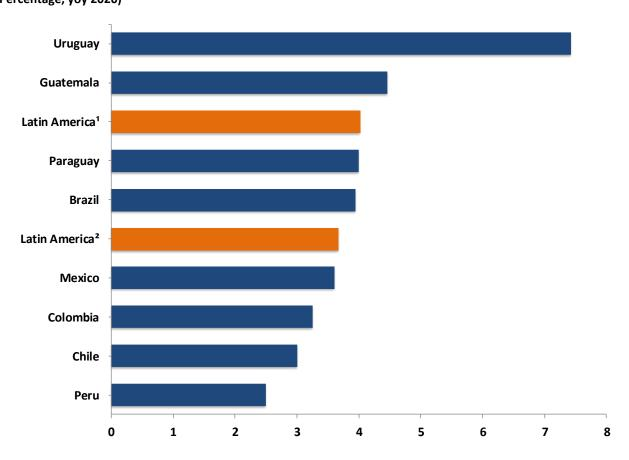


Figure 4. Inflation Market Expectations (Percentage, yoy 2020)

*Source*: REVELA, IDB 2019. Data available for download <u>here</u>. <sup>1</sup> Refers to the simple average of the eight inflation targeting countries. <sup>2</sup> Refers to the GDP weighted average of the eight inflation targeting countries. Copyright © 2019 Inter-American Development Bank. This work is licensed under a Creative Commons IGO 3.0 Attribution-NonCommercial-NoDerivatives (CC-IGO BY-NC-ND 3.0 IGO) license (<u>http://creativecommons.org/licenses/by-nc-nd/3.0/igo/legalcode</u>) and may be reproduced with attribution to the IDB and for any non-commercial purpose. No derivative work is allowed.

Any dispute related to the use of the works of the IDB that cannot be settled amicably shall be submitted to arbitration pursuant to the UNCITRAL rules. The use of the IDB's name for any purpose other than for attribution, and the use of IDB's logo shall be subject to a separate written license agreement between the IDB and the user and is not authorized as part of this CC-IGO license.

Note that link provided above includes additional terms and conditions of the license.

The opinions expressed in this publication are those of the authors and do not necessarily reflect the views of the Inter-American Development Bank, its Board of Directors, or the countries they represent.

