


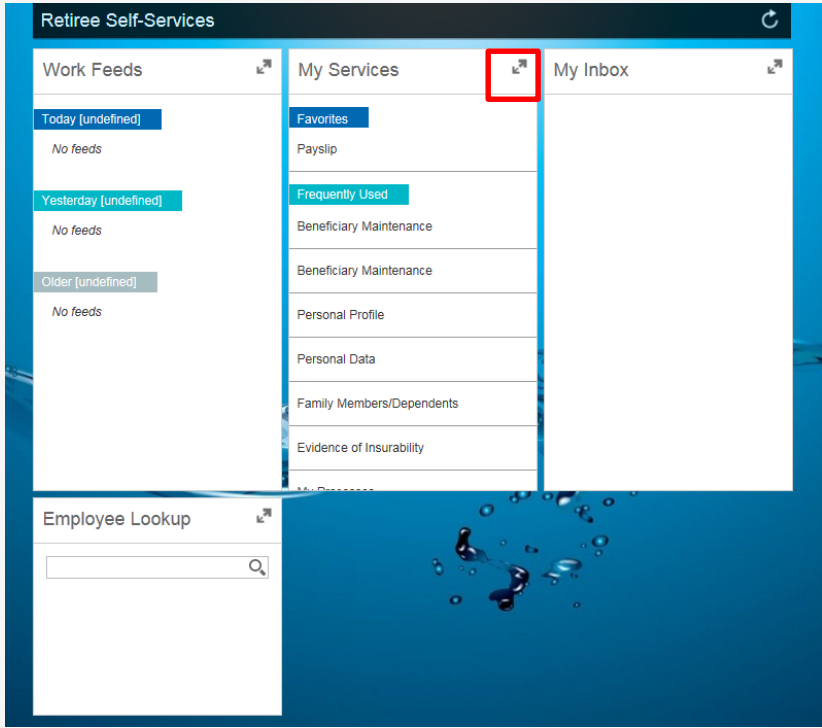

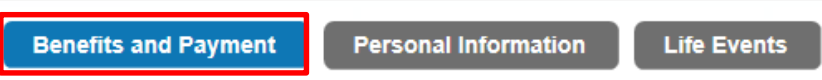
VER RESUMEN DE BENEFICIOS

BID RETIREE SELF-SERVICES

Objetivo

- ✓ Obtener una vista general de los beneficios asignados al jubilado, a través del Retiree Self-Services.


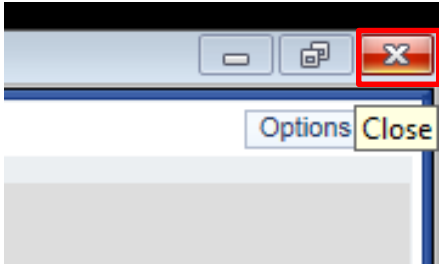
VER RESUMEN DE BENEFICIOS

Instrucción	Vista
1) Ir a “My Services” y hacer clic en  .	
2) Hacer clic en  .	

VER RESUMEN DE BENEFICIOS

Instrucción	Vista																																			
<p>3) Ir a “Benefits Overview” y hacer clic en “Participation Overview”.</p> <p>(Si lo desea, puede hacer clic sobre la estrella ★ para salvar el acceso a “Participation Overview” entre sus Favoritos. Los Favoritos son listados en la página principal de su Retiree Self-Service, bajo “My Services”.)</p>	<div><div>Benefits Overview</div><div><div>Participation Overview</div><div>Beneficiary Maintenance</div><div>Beneficiary Designation</div></div></div>																																			
<p>4) Podrá ver el resumen de beneficios y verificar que la información es correcta.</p>	<div><div>Benefits Participation Overview</div><div><div>Participation Overview as of: 07/13/2016</div><div>Display</div><table><thead><tr><th>Plan Type</th><th>Starts On</th><th>Plan Name</th><th>Option</th><th>Credit Amount</th><th>Coverage</th><th>Dependents/Beneficiaries</th></tr></thead><tbody><tr><td>Med/Den/Vis/Rx</td><td>01/01/2016</td><td>Retiree Intl Medical Plan</td><td>International</td><td></td><td>Marr +1-2 Children</td><td>XXXXX XXXXX</td></tr><tr><td>Ret Life Ins</td><td>07/13/2016</td><td>Retiree Life Insurance</td><td>Low Option</td><td></td><td>10,000.00 USD</td><td>XXXXX XXXXX</td></tr><tr><td>Ret Sp Life Ins</td><td>01/01/2016</td><td>Retiree Spouse Life Insurance</td><td>Low Option</td><td></td><td>5,000.00 USD</td><td></td></tr><tr><td>IDB RP</td><td>04/06/2016</td><td>Staff Retirement Plan</td><td></td><td></td><td></td><td>XXXXX XXXXX</td></tr></tbody></table></div></div>	Plan Type	Starts On	Plan Name	Option	Credit Amount	Coverage	Dependents/Beneficiaries	Med/Den/Vis/Rx	01/01/2016	Retiree Intl Medical Plan	International		Marr +1-2 Children	XXXXX XXXXX	Ret Life Ins	07/13/2016	Retiree Life Insurance	Low Option		10,000.00 USD	XXXXX XXXXX	Ret Sp Life Ins	01/01/2016	Retiree Spouse Life Insurance	Low Option		5,000.00 USD		IDB RP	04/06/2016	Staff Retirement Plan				XXXXX XXXXX
Plan Type	Starts On	Plan Name	Option	Credit Amount	Coverage	Dependents/Beneficiaries																														
Med/Den/Vis/Rx	01/01/2016	Retiree Intl Medical Plan	International		Marr +1-2 Children	XXXXX XXXXX																														
Ret Life Ins	07/13/2016	Retiree Life Insurance	Low Option		10,000.00 USD	XXXXX XXXXX																														
Ret Sp Life Ins	01/01/2016	Retiree Spouse Life Insurance	Low Option		5,000.00 USD																															
IDB RP	04/06/2016	Staff Retirement Plan				XXXXX XXXXX																														

VER RESUMEN DE BENEFICIOS

Instrucción	Vista
<p>5) Para regresar al menú principal, cerrar la ventana haciendo clic en  .</p>	 A screenshot of a software window. The title bar at the top contains three buttons: a minimize button, a maximize button, and a close button. The close button, which is a red square with a white 'X', is highlighted with a red rectangular border. Below the title bar, there are two buttons labeled 'Options' and 'Close'. The main content area of the window is a solid light gray.

¿Necesita ayuda para acceder y navegar en su Retiree Self-Services?

Más tutoriales y guías de uso en:

www.iadb.org/RetireeSelfServices

Browsers recomendados:

Internet Explorer para PC/Windows

Safari para Mac/Apple

